SONIFEX

Manufacturers of Audio Products for AV. Installed Sound, Broadcast Radio & Broadcast TV



Dante[®] **Commentary Units**

Dante® Audio Interfaces PTP Grandmaster Clock

AES67 Stream Mix Monitor

Multi-Channel AES67 Audio Interfaces

Headphone **Distribution System** Talkback Systems Using AES67

Presenter In-Ear Monitoring System









Sonifex - New Products

Dante® Products

Dante® Commentator Units	3-6
AVN-CU2-DANTE Commentator Unit, 2 Commentators	3
AVN-CU4-DANTE Commentator Unit, 4 Commentators	6
DIO Audiofile Dante® Interfaces	7-8
DIO01 Dante to Analogue XLR Stereo Output	7
DIO02 Analogue XLR Stereo Input to Dante	7
DIO03 Dante to Headphone Output (1/4" & 3.5mm Jacks) With Volume Control	7
DIO04 Dante to Analogue Phono Stereo Input & Output	7
DIO05 Dante to Analogue Terminal Block Stereo Input & Output	7
DIO06 Dante to Ariangue Terrima Block Stereo Input & Output	7
DIO07 Dante to AES3 BNC Stereo Input & Output	8
DIO08 Dante to AES3 Terminal Block Stereo Input & Output	8
DIO09 Microphone Input to Dante	8
Multi-Channel Dante® Audio Interfaces	8
AVN-AIO4 4 Input, 4 Output Dante Interface, PoE	8
AVN-AIO8 8 Input, 8 Output Dante Interface, PoE	8
AVIV-AIOO o input, o Output Dante interface, FOL	C
AES67 RAVENNA Products	
AVN-GMCS PTPv2 Grandmaster Clock & GPS Receiver	9
AVN-PXH12 12 x 2 Channel AES67 Stream Mix Monitor	10
AVN Portals Multi-Channel Audio Mix Engine Interfaces Using AES67 AoIP	11-14
AVN-PA8 8 x Stereo Analogue Line Inputs & Outputs, AES67 Portal	12
AVN-PD8 8 x Stereo AES3 Digital Inputs & Outputs, AES67 Portal	13
AVN-PM8 8 x Mic/Line Inputs & 8 x Line Outputs, AES67 Portal	14
Headphone Distribution System	15
AVN-HA1 Analogue Headphone Amplifier for AVN-PA8/D & AVN-PM8/D Portals	15
AVN-HD1 Digital Headphone Amplifier for AVN-PD8/D Portals	15
Talkback Intercom System Using AES67 AoIP	16-18
AVN-TB6 6 Button Talkback Intercom	16
AVN-TB6MC 6 Button Talkback Intercom With Monitor Controller	16
AVN-TB6D 6 Button Desktop Talkback Intercom	17
AVN-TB20AR 20 Button Advanced Rackmount Talkback Intercom	17
AVN-TB20AD 20 Button Advanced Desktop Talkback Intercom	17
AVN-TB10AR 10 Button Advanced Rackmount Talkback Intercom	18
Presenter In-Ear Monitoring System Using AES67 AoIP	19-20
AVN-MPPR 4 Channel Presenter In-Ear Monitoring Remote Controller, AES67	19
AVN-MPTR Technician Remote Controller	20
AVN-PX8X4C 8 x 4 Channel Mix Engine, 24 Inputs, 16 Outputs, AES67	20





Two New Dante® AoIP Commentator Units



AVN-CU2-DANTE Configurable Dante Commentary Unit for 2 Commentators

The AVN-CU2-DANTE takes a new approach to provide a multi-purpose configurable tool for commentary teams. Its power lies in the impressive mix engine which overlays the usual Dante® Controller settings. Once Dante® flows have been made, inputs and outputs can be mixed freely to AoIP or physical inputs and outputs, controlled using the programmable buttons and rotary encoders, which control the gain and pan of inputs, outputs or cross-points, allowing total flexibility for different situations.

It can be used in any number of different commentary situations, controlled manually or remotely and controls can be 'locked down' so that they can't be tampered with or altered, to guarantee reliable operation. Housed in a rugged and intuitive, user-friendly package, it's a truly different way of looking at how commentary units should operate.

Traditional commentary units have fixed analogue and digital I/O and fixed controls in fixed positions on the unit. Their inputs and outputs are defined at hardware design and are thus limited by that initial design, including limited routing, mixing and DSP of the audio pathways.

We've taken a different approach with the AVN-CU2-DANTE. It was designed from the ground up to be totally flexible in operation and the use of Dante AoIP means that inputs and outputs can be added as required (up to a max of 16 per unit). Because any physical analogue or digital input can be mixed and routed with any Dante AoIP input to any physical output or Dante output, you can define your own audio pathways. Additionally you can choose which of those pathways need to be controlled (volume and pan) by the use of rotary encoders. Using a built-in web GUI, up to 4 nameable pages of 6 rotary encoders (24 in total) can be placed on the mix matrix at inputs, outputs or cross-points. Each rotary encoder has a separate colour-coded meter section showing the channel name, detailed level metering and left/right panning on a bright daylight reading display. Colours can be programmed per encoder to quickly identify particular source groups, so headphone source selection becomes intuitive.

The AVN-CU2-DANTE provides two mic/line inputs with a wide, adjustable gain range and has two stereo headphone outputs with lockable jack sockets, suitable for operation by two commentators.

It's powered using Power over Ethernet (PoE), using Neutrik EtherCON connectors, with primary and secondary ports for power and data redundancy. There's an additional 4 pin XLR 12V DC input. The unit supports up to 16 input and output AoIP channels and up to 16 simultaneous input and output AoIP streams.





AVN-CU2-DANTE Iso View

3



AVN-CU2-DANTE Front View

The 6 push-button rotary encoders control input and output levels and panning. The 12 key-cap buttons are fully configurable for any button function.

Metering is available per input/output, with output metering configurable as pre or post level adjustment. The top of the display shows output metering, a limiter indication and the name of the output. An adjustable limiter is available on every output and is applied automatically to prevent signal clipping.

The unit has 2 x locking mic/line inputs with +48V phantom power indication and 2 x headphone outputs on locking 6.35mm jack sockets.

Four wire I/O on rear panel RJ45 connectors provide

an AES3 or analogue input and output that can be assigned as mic outputs (line level), talkback outputs, programme inputs or talkback inputs as desired.

In addition, the AES/analogue connections can be used as an insert or exit point into/out from the AoIP network.

The unit has dual redundant network ports on both RJ45 (PoE using 2 x Neutrik EtherCON® connectors) and SFP cages for long fibre runs.

There are 10 x configurable GPIO on a 15 way D-type connector with 1 x switched changeover output.

All of the buttons have key-cap text and can be configured. There are some standard operations available:



AVN-CU2-DANTE Rear View





2 x On-Air buttons can be used to connect mic audio to the main output, either over AoIP or via the AES digital audio connection. The On-Air buttons can be locked if required.

A Menu button can be used to access limited setup options on the TFT display.

- 2 x Page buttons change the display and encoders to monitor an additional set of sources, mix points or outputs. Up to 4 pages can be pre-programmed, e.g. one for talkback inputs, one for outputs, one to monitor other sources.
- 2 x Cough buttons take the commentator off-air while pressed.

A User button can be programmed to perform any function using the web server.

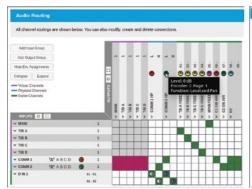
4 x T/B (talkback) buttons can be configured to initiate talkback over AoIP or AES digital audio connection, using 4 x talkback busses. The talkback buttons operate with lazy talkback, taking the commentator off-air when invoked.

6 x rotary encoders.

AVN-CU2-DANTE Top View

4 x pages of 6 rotary encoder positions (24 in total).

The illuminated 'Sonifex' logo acts as a power indication and there are illuminated LEDs to indicate network clock status, AoIP Primary and AoIP Secondary link status, PoE Primary, PoE Secondary and DC power active.

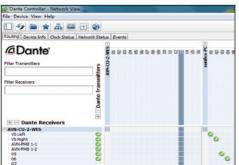




Stream setup to and from the unit is initially via Dante® Controller with more detailed configuration performed

by using the built-in web GUI.

A visual mix-matrix makes setup simple and intuitive.





The unit can be remotely controlled from the web interface with front-panel lock-out options for unit operation.

<a>Dante

AVN-CU4-DANTE Configurable Dante Commentary Unit for 4 Commentators

The AVN-CU4-DANTE is a portable commentator unit using Dante® AoIP.

It is a dual version of the AVN-CU2-DANTE providing four mic/line inputs with a wide, adjustable gain range and four stereo headphone outputs with lockable jack sockets, suitable for operation by three or four commentators.

The featureset is as per the AVN-CU2-DANTE, with the following differences. There are:

4 x On-air buttons.

4 x Page buttons, 2 for each half of the display.

4 x Cough buttons.

8 x Talkback buttons, up to 4 for each user and

3 x User buttons.

12 x rotary encoders

8 x pages of 6 rotary encoder positions (48 in total)



AVN-CU4-DANTE Front View

Similar to the AVN-CU2-DANTE, the illuminated 'Sonifex' logo acts as a power indication and illuminated LEDs indicate network clock status, AoIP Primary and AoIP Secondary link status, PoE Primary, PoE Secondary and AC power active.

The front panel houses 4 x locking mic/line inputs with +48V phantom power indication and 4 x headphone outputs on locking 6.35mm jack sockets.



plugs and an RJ45 AES3 stereo input & output.

The unit has dual redundant network ports on both RJ45 (PoE+ using 2 x Neutrik EtherCON® connectors) and SFP cages. There is an AC mains input on an IEC inlet, with a universal supply.

The 10 configurable GPIO and single switched changeover output use a 15 way D-type connector.



AVN-CU4-DANTE Rear View

☐ Dante® DIO Audiophile Dante® Interfaces

If you're putting audio onto your Dante® network, make it the best audio quality that it can be. Introducing the new DIO audiophile Dante® interfaces

These simple plug and play audio interfaces provide a convenient and elegant method of connecting legacy analogue and digital audio equipment to the Dante AoIP audio network.

What's the difference between these units and others? The audio quality. We're using A/D and D/A circuitry that provides analogue performance that's 10 times better than similar competing products, offering >120dB of dynamic range.

If you're converting audio sources into AoIP, it makes sense to use the best converters that you can afford, to benefit the whole network. These cost effective products provide the answer.

Using Dante Controller for configuration and powered by PoE, these rugged aluminium boxes have side slots for screw mounting and contain superior audio circuitry for optimal audio performance.

They use rugged Neutrik EtherCon® connectors and Neutrik lockable audio connectors for ultra-reliable connectivity.

Superior Audio Performance

- >120dB dynamic range.
- 10 times better audio performance than competing products.
- Rugged Neutrik EtherCon® network connector.
- Neutrik locking XLRs.
- PoE powered.



DIO01 Dante to Analogue XLR Stereo Output





DIO04 Dante to Analogue Phono Stereo Input & Output





DIO02 Analogue XLR Stereo Input to Dante





DIO05 Dante to Analogue Terminal Block Stereo Input & Output





DIO03 Dante to Headphone Output (1/4" & 3.5mm Jacks) With Volume Control & Limiter





DIO06 Dante to AES3 XLR Stereo Input & Output





DIO07 Dante to AES3 BNC Stereo Input & Output







DIO08 Dante to AES3 Terminal Block Stereo Input & Output





The DIO09 provides:

• 1 x balanced microphone input on XLR socket with latch lock.

DIO09 Microphone Input to Dante

- 1 x single turn pot setting fine mic gain (0dB 36dB).
- 1 x toggle switch, coarse mic gain (+20db/+50dB).
- 1 x toggle switch, high pass filter on/off.
- 1 x toggle switch, phantom power on/off.
- 1 x LED indicating phantom power.
- 1 x LFD level indicator.

☐ Dante® Multi-Channel Dante® Audio Interfaces

These new Dante® audio interfaces convert balanced analogue audio line inputs and outputs to Dante AoIP. Simple to configure and operate, these cost effective rack-mount solutions offer an easy solution for AV professionals and system integrators.

- Provide 4 (AVN-AI04) or 8 (AVN-AI08) analogue audio inputs and 4 (AVN-AI04) or 8 (AVN-AI08) analogue audio outputs on Neutrik XLR connectors.
- · Dante network connection for configuration using Dante Controller.
- AES67 operation & Dante Domain Manager compliant.
- 1U 19" rack-mount form factor.
- · Powered by PoE.

AVN-AIO4 4 Input, 4 Output Dante® Interface, PoE



AVN-AIO8 8 Input, 8 Output Dante® Interface, PoE



AVN-GMCS PTPv2 Grandmaster Clock & GPS Receiver



AVN-GMCS

The AVN-GMCS is a PTPv2 grandmaster clock for use with RAVENNA & AES67 AoIP applications. IEEE1588-2008 PTPv2 (precision time protocol) is used to synchronise all the nodes within a network.

The AVN-GMCS becomes the master clock and distributes time packets using PTPv2 time-stamping to the other nodes on the network, performing this role simply and accurately, enabling sub micro second synchronisation between all nodes.

The unit is configured easily with a responsive embedded webserver, including the setup of the PTP profiles. The AVN-GMCS supports the Default (RAVENNA), Media (AES67) and AES-R16-2016 (SMPTE-ST 2059-2 & AES67 compatible) profiles and has a 'Custom' profile page for you to define your own.

In normal operation, the unit has PTPv2 time stamping resolution to 8nsec. It uses a combination of a GPS receiver, a PLL (phase lock loop) and a specialist on-board clock device to create the precise, low jitter clock signals required to drive the physical transceiver's time stamping circuitry, also providing holdover if the GPS signal is lost.

The specialist on board clock is available in three different types: TCXO, OXCO and CSAC (Chip Scale Atomic Clock, Caesium), which vary in both price and accuracy:

AVN-GMCS – TCXO Temp Compensated Oscillator accurate to 1 ppm (1 sec gain/loss per 11.5 days).

AVN-GMCOS – OCXO Oven Controlled Oscillator accurate to 0.1 ppm (1 sec gain/loss per 115 days).

AVN-GMCCS – SAC Quantum Atomic Clock accurate to 0.00050 ppm (1 sec gain/loss per 63 years).

GPS presence and the number of satellites received are shown on the front panel, together with status information on output sample rates, sync type and profile type. Some other features include:

- A screen-saver which shows the current time.
- · It can slave to a separate clock input.
- Clock outputs can be used to provide media clocks for external equipment. (A single AES-3id output and two outputs which can be selected as either word clock or variable PPS).
- The unit can show UTC or 'local time' on the front panel, by adding a time offset. Daylight saving time changes are accommodated.
- A real time clock allows an accurate date and time even after the unit is repowered without GPS access.
- Front panel LEDs show the synchronisation status, GPS lock and the status of the AC and DC power supply inputs.
- OLED display and LED indicators brightness adjustment.
- 4 GPO indicate critical states for GPS lock status, external sync present, AC power present and DC power present.
- Dual redundant power inputs an IEC mains input and a 12V DC input.
- Low-power sleep mode available.
- In power off situations, a super capacitor keeps the GPS receiver in a low power mode for more than 20 hours, enabling the receiver to regain lock immediately rather than having to 'cold' start.









AVN-PXH12 12 x 2 Channel AES67 Stream Mix Monitor





AVN-PXH12

With audio moving to the AoIP network infrastructure allowing hundreds of audio sources to be available on the network, how do you easily monitor them, in a product which is simple to use and without adding complexity?







The AVN-PXH12 is a 24 x AES67 stream input mixer monitor in a 1U rack frame.

The main benefit over traditional monitors is the speed with which sources can be monitored. Each unit has front panel headphone outputs and a speaker, together with rear panel analogue outputs. There are 12 x mini channel-strips along the front panel, each with a translucent rotary encoder showing confidence monitoring of the input level in the knob itself and output mix level in the LEDs around the encoder. Three buttons for each encoder can be used to select the main/secondary input. to mute the channel and to send the audio of that channel to left, right or stereo mix of the output. Pressing the encoder knob lets you solo the channel. With these simple controls, a mix of any of 24 channels can be made quickly and intuitively, ideal for live news environments where audio sources are changing rapidly and need to be monitored instantly.

As well as monitoring any AES67 AoIP stream, SAP discovery has been added to the unit so that AES67 Dante® streams can also be mixed and monitored. Additionally, Ember+ is used for the control communication allowing remote control of the product using the open Ember+ standard.

Mix Monitor Features:

- AES67 is an established AoIP stream format the unit uses RAVENNA audio to ensure AES67 compatibility.
- A built-in web server is used for all configuration.
 Sources for all channels are simply assigned on one webpage.
- SAP is used as a discovery mechanism to discover Dante® devices and monitor Dante® AES67 streams.
 Dante® is a trademark of Audinate Pty Ltd.
- Confidence monitoring on the translucent volume knob for each channel so you've got 'at-a-glance' monitoring available.
- The front panel Mute button and the Solo feature on the control knob allow a single channel, or a handful of, channels to be auditioned quickly.
- For each channel, 'Normal' and 'Alternate' inputs can be switched quickly (with <1msec accuracy) for direct comparison.
- Each channel can be directed to headphone left ear, right ear, or a stereo mix.
- 6.35mm (1/4") & 3.5mm headphone outputs and a speaker output with separate LS & HP volume controls.
- · Speaker mute button.
- Sources from AoIP, balanced or 3 x unbalanced inputs.
- Destinations to AoIP or 3 rear panel balanced outputs.
- The unit also sends to the network, as AoIP AES67 streams, the 8 channels of the 4 physical stereo inputs, together with a stereo mix of the speaker output.
- Dual 1Gb lan ports & 1Gb SFP fibre port.
- 10 user assignable GPIO ports as inputs or outputs.
- Dual redundant AC & DC power supply inputs.







AVN Portals - Multi-Channel Audio Mix Engine Interfaces Using AES67 AoIP

These are a range of 3 audio interface portals which mix and route analogue, AES3, microphone & AES67 stream inputs to analogue, AES3 & AES67 outputs.

Analogue AVN-PA8, 8 x Stereo Analogue Line Inputs & 8 x Stereo Analogue Outputs

AES3 Digital AVN-PD8, 8 x Stereo AES3 Digital Inputs & 8 x Stereo AES3 Outputs

Microphone AVN-PM8, 8 x Mic/Line Inputs & 8 x Stereo Analogue Outputs

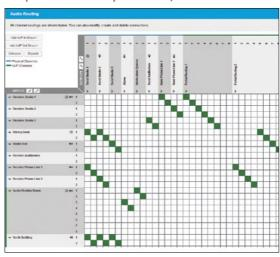
Each of the portals can be ordered either with the input/output metering displays (D version) or without and there are two options for rear panel connectivity - with XLR/RJ45 connectors or terminal block (T version) connectors.

The heart of each portal is the web-enabled mix engine. Any physical input and AES67 stream input can be mixed or routed to any physical output or AES67 stream output, with gain alteration at the input, the mix point or the output. Up to 16 x AES67 input channels and 64 x AES67 output channels can be created in each portal, supporting the full range of AES67 packet times and channel counts.

With this flexibility, the portals become advanced problem-solving boxes, allowing them to be used for any applications where monitoring of inputs and outputs, and mixing of signals is required. In addition, supporting native AES67, multiple stream outputs can be provided and this is combined with remote handling via GPIO, VGPIO, SNMP and Ember+ support.

The portals' versatility allows them to be used for any applications where mixing of signals is required. Example applications include:

- 8 stereo channel cleanfeed generator.
- Send 64 streams of IFB to connected belt-packs.
- 8 output zone mixer.
- Input mixer with input/output metering and stream AES67 generation.
- Multi-channel mic mixer.
- Distribute 8 stereo channels of audio over an SFP fibre connection.
- Headphone distribution system, with separate feeds to each headphone output. The output connections are capable of supplying analogue power to satellite headphone amplifiers, the AVN-HA1 and AVN-HD1.



'Audio Routing' Webpage

AVN Portal Features:

All of the portals have the following feature-set:

- Responsive webserver software mixer/router to mix any input to any output.
- 'T' version has audio I/O on terminal blocks.
- · 'D' version has input & output metering on bright front panel displays, with 9 metering types and channel idents.
- Up to 8 AoIP AES67 input streams with a maximum of 16 input channels to be routed.
- Up to 8 AoIP output channels with a maximum of 8 channels each, providing up to 64 stream outputs.
- Input/output full-scale line-up.
- · Input and output gain adjustment.
- SNMP V2 Gets, Sets & sending traps.
- · Ember+ remote control.
- Dual 1Gb Ethernet & 1Gb SFP ports.
- Dual AC & DC power supply inputs.
- 10 user assignable GPIO ports and relay output.



AVN-PA8 8 x Stereo Analogue Line Inputs & Outputs, AES67 Portal



AVN-PA8D & AVN-PA8TD



AVN-PA8 & AVN-PA8D



AVN-PA8T & AVN-PA8TD

The AVN-PA8 has 8 stereo line inputs and 8 stereo line outputs on D-type sockets with AES59 analogue pinout, paralleled with 16 x RJ45 connectors using StudioHub® pinout.

Applications Include:

- 8 output analogue zone mixer, with individual output gain control.
- 8 channel clean-feed generator, with input mixing and gain control on inputs and outputs.
- Distribute 8 stereo channels of audio over an SFP fibre connection.
- IFB generator to send 64 x AES67 streams to individual belt-packs.
- 8 output headphone distribution system, with separate input mix for each headphone output and individual gain control.
- Input mixer with input/output metering and AES67 stream generation.

Equipment Type

AVN-PA8: 8 Stereo analogue line inputs & 8

stereo analogue line outputs, AES67

portal.

AVN-PA8D: 8 Stereo analogue line inputs & 8

stereo analogue line outputs, AES67 portal, with detailed meter displays.

AVN-PA8T: 8 Stereo analogue line inputs & 8 stereo analogue line outputs on

terminal blocks, AES67 portal. **AVN-PA8TD:** 8 Stereo analogue line inputs & 8

stereo analogue line outputs on terminal blocks, AES67 portal, with

detailed meter displays

Webserver Software

A built-in responsive web server provides complete remote configuration & control of the unit including matrix mixing and routing, and also allows for firmware updates and configuration backup. Complete product configurations can be saved and loaded for use in different situations and system logs can be saved for device information.

Mix Matrix

The key to the success of the AVN-PA8 is the mix matrix where physical inputs can be freely mixed and routed with AES67 streams, in a simple and intuitive way to both physical outputs and AES67 streams. The unit can stream RAVENNA & AES67 AoIP streams or AES67-enabled Dante® flows (discovered using SAP). It can receive AoIP streams from 16 additional AES67 sources and can send to 64 additional AoIP destinations.

Input and output AES67 streams can be individually added/modified and the SDP of each stream can be checked and edited. DSP functions, such as gain and filtering, can be added at inputs, outputs and crosspoints.

The unit can act as a PTP masterclock or slave clock and supports IEEE1588-2008 PTPv2 media and default profiles.

Front Panel Displays, Metering & Controls

The AVN-PA8 can be supplied with different front and rear panels. As standard it has a front panel display to show product information and it uses XLRs and D-types for rear panel connectivity. (Continued)...

AVN-PD8 8 x Stereo AES3 Digital Inputs & Outputs, AES67 Portal



AVN-PD8 & AVN-PD8T



AVN-PD8 & AVN-PD8D



AVN-PD8T & AVN-PD8TD

The AVN-PD8 has 8 x stereo digital AES3 inputs and 8 x stereo digital AES3 outputs on D-type sockets with AES59 pinout, paralleled with 16 x RJ45 connectors using StudioHub® pinout. There is individual input sample rate conversion.

Applications Include:

- 8 channel digital mixer.
- Distribute 8 stereo AES3 channels of audio over an SFP fibre connection.
- IFB generator to send 64 x AES67 streams to individual belt-packs.
- 8 output headphone distribution system on AES3, with separate input mix for each headphone output and individual gain control.

Equipment Type

AVN-PD8: 8 Stereo AES3 digital inputs & 8

stereo AES3 digital outputs, AES67

portal.

AVN-PD8D: 8 Stereo AES3 digital inputs & 8

stereo AES3 digital outputs, AES67 portal, with detailed meter displays.

AVN-PD8T: 8 Stereo AES3 digital inputs & 8

stereo AES3 digital outputs on terminal blocks, AES67 portal.

AVN-PD8TD: 8 Stereo AES3 digital inputs & 8 stereo AES3 digital outputs on terminal blocks, AES67 portal, with detailed meter displays.

...Front Panel Displays (Continued)


Using an OLED display, the front panel provides detailed status information on device name, network addresses, PTP clocking info, power status/voltages and version information. The display and navigation controls allow editing of certain functions, limited to networking (IP addresses, friendly name, etc) and display (brightness and contrast). The front panel controls also include user configurable buttons which can be set-up to perform actions such as activating a GPIO or as a shortcut button to jump to a specified menu on the OLED display.

Front panel LEDs show the AoIP network status, synchronisation status and the status of the AC and DC power supply inputs. The brightness of the OLED display and LED indicators can be continuously adjusted for low or high lighting conditions.

A front panel power button is available to turn the unit on and off. The power button is disabled by default but can be enabled through the 'Display Settings' web page.

Detailed Metering Option

The 'D' version of the portal (e.g. AVN-PA8D) has two bright TFT meter displays which provide a live display of the levels of the physical inputs and outputs respectively. (Continued)...



Summary Input Levels Meter Display, Continuous Mode







AVN-PM8 8 x Mic/Line Inputs & 8 x Line Outputs, AES67 Portal



AVN-PM8 & AVN-P8T



AVN-PM8 & AVN-PM8D



AVN-PM8T & AVN-PM8TD

The AVN-PM8 has 8 x mic/line inputs on XLR sockets and 8 stereo line outputs on D-type sockets with AES59 analogue pinout, paralleled with 8 x RJ45 connectors using StudioHub® pinout. There are 8 x 3mm red LED phantom presence indications and each channel has additional mic pre-amp gain adjustment.

Applications Include:

- 8 channel microphone input mixer, with individual output gain control, input/output metering and AES67 stream generation.
- 8 channel clean-feed generator, with input mixing and gain control on inputs and outputs.
- Distribute 8 microphone channels of audio over an SFP fibre connection.
- 8 output headphone distribution system, with separate input mix for each headphone output and individual gain control.

Equipment Type

AVN-PM8: 8 Mic/line inputs, 8 stereo analogue line outputs, AES67 portal.


AVN-PM8D:8 Mic/line inputs, 8 stereo analogue line outputs, AES67 portal, with detailed meter displays.

AVN-PM8T: 8 Mic/line inputs, 8 stereo analogue line outputs on terminal blocks, AES67 portal.

AVN-PM8TD: 8 Mic/line inputs, 8 stereo analogue line outputs on terminal blocks,
AES67 portal, with detailed meter displays.


...Detailed Metering Option (Continued)

The rotary navigation control allows selection of a single input/output in a more detailed horizontal view.



Detailed Discrete Metering

Detailed Continuous Metering



The metering scale used is user configurable to one of 9 different metering scales, with relevant ballistics.

Phase metering can be displayed per stereo channel and channel idents can be shown either above or below the metering to identify each input/output.

On Portals without the meter displays, the main OLED display shows a set of monochrome meters.

There are two Ethernet RJ45 connections (control and AoIP) and there is an Ethernet SFP module that, when used, replaces the AoIP RJ45 connection, e.g. for a 1Gbit/s copper or optical SFP transceiver.

A rear panel GPIO connector provides 10 local ports which can be user configured as inputs or outputs providing software-controlled functionality. A voltage free relay contact can operate external equipment. Virtual GPIO ports can be used to trigger events over the network between devices.

The rear panel contains IEC mains and secondary DC power inputs which provide power redundancy.









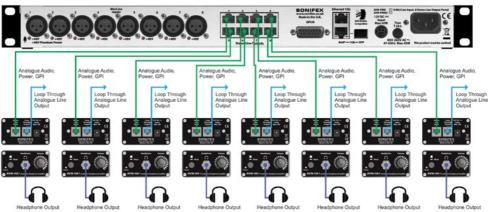
Headphone Distribution System

The AVN Portals can be combined with the Sonifex AVN-HA1 and AVN-HD1 headphone amplifiers to create a headphone distribution system where each headphone amplifier can be sent a separate feed, mixed from any physical or AES67 stream inputs.

On portal units with RJ45 outputs, an AVN-HA1 (for the AVN-PA8 and AVN-PM8) or AVN-HD1 (for the AVN-PD8) headphone amplifier can be used to listen to the outputs, with the portals providing power and audio signals.

The switches on the front panel of the AVN-HA1 and AVN-HD1 can be used as another GPI for example, for muting the output.

Headphone Distribution System Using Analogue Portal & 8 x AVN-HA1 Units



AVN-HA1

Analogue Headphone Amplifier for AVN-PA8/D & AVN-PM8/D Portals



 Front panel 6.35mm (1/4") headphone socket and volume control knob, with Mute/GPO push button.



- Analogue audio input on RJ45 (the connector provides power to the unit and a GPO back to the portal).
- Loop through audio output on RJ45 (power and GPO signal are not connected).
- Locking DC power connector if a portal is not being used to supply the unit with power.

AVN-HD1

Digital Headphone Amplifier for AVN-PD8/D Portals



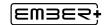
 Front panel 6.35mm (1/4") headphone socket and volume control knob, with mute/GPO push button.



- AES3 digital input on RJ45 (the connector provides power to the unit and a GPO back to portal).
- AES digital output on RJ45 (power and GPO signal are not connected).
- Locking DC power connector if a portal is not being used to supply the unit with power.







Talkback Intercom System Using AES67 AoIP

The new range of AVN talkback/listening/ paging intercoms aid communication between studios, stages, theatres, offices and different areas in a facility or building complex.

The system doesn't use a central router – each unit is intelligent and can talk to other intercoms connected to the same network.

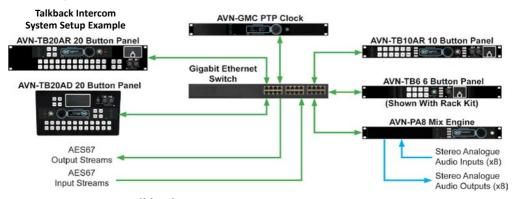
With both 4-wire analogue inputs and outputs, as well as AES67 AoIP network audio connectivity, the AVN-TB units can be used

with existing legacy 4-wire systems and with new AES67 AoIP infrastructure.

All audio is at 48kHz sample rate, meaning that it's broadcast quality audio as standard.

Also, connections can be made to AES67 streams, as well as Sonifex devices, with GPIO or VGPIO tallies used for signalling.

Simple responsive webserver configuration with Ember+ remote control.



AVN-TB6 6 Button Talkback Intercom

This is a 6 station version for smaller talkback systems, or for areas with reduced communications needs.

- 6 illuminated key-cap Talk buttons plus Listen & Page buttons.
- Mic & headset inputs, headphone & speaker outputs with volume control.
- Loudspeaker & Mic Mute buttons.
- Dual AC & DC power supply inputs.
- Advanced echo cancellation & mic AGC to prevent acoustic feedback.
- 10 user assignable GPIO ports.
- Dual 1Gb Ethernet & 1Gb SFP port.





AVN-TB6

- Responsive design Ethernet webserver.
- AVN-TB6RK 19" rack kit available.

AVN-TB6MC 6 Button Talkback Intercom With Monitor Controller

The AVN-TB6MC is similar to the AVN-TB6 but with the addition of a configurable audio monitor output and dedicated front panel DIM and MUTE monitor controls. The DIM and MUTE buttons are controllable remotely via GPI, VGPI or Ember+ commands.



+44 1933 650 700

AVN-TB6MC









AVN-TB6D 6 Button Desktop Talkback Intercom

The AVN-TB6D is a desktop version of the AVN-TB6 intercom with a smaller form factor and an elegant sloped front. It has the same feature set and connectivity.



- 6 illuminated key-cap Talk buttons.
- · Listen & Page buttons.
- · User definable button.
- Speaker & microphone mute buttons.
- Mic & headset inputs, with +48V phantom power for the mic inputs.
- · Headphone & speaker outputs.
- Front panel volume control which operates on speaker headphone outputs and incoming source levels.
- Sources and destinations from/to AoIP.
- Advanced echo cancellation & mic AGC to prevent acoustic feedback.
- Front panel monitor button for routing audio directly to the speaker e.g. to take an IFB feed or off-air transmission signal.
- Ducking or mixing of inputs.



AVN-TB6D

AVN-TB20AR 20 Button Advanced Rackmount Talkback Intercom

The AVN-TB20AR is a 2U rackmount version of the AVN-TB10AR with the same specification, but 20 station buttons allowing greater communication for larger facilities.



AVN-TB20AR

- 20 illuminated key-cap Talk buttons plus Listen & Page buttons.
- Group Talk with up to 3 user defined groups.
- Phone button for remote dialling and control of an external telephone hybrid.
- Dual 1Gb Ethernet & 1Gb SFP port.

- Mic & headset inputs (front & rear panel headset connection), headphone & speaker outputs.
- Dual AC & DC power supply inputs.
- Sources from AoIP, 1 x balanced, 2 x unbalanced and S/PDIF digital inputs.

AVN-TB20AD 20 Button Advanced Desktop Talkback Intercom



The AVN-TB20AD is a 20 channel desktop version of the AVN-TB20AR talkback intercom.

- 20 illuminated key-cap Talk buttons plus Listen & Page buttons.
- Callback button with callback source display.
- · Three user definable buttons.
- · Speaker & microphone mute buttons.
- Mic & headset inputs, headphone & speaker outputs.
- Front panel volume control which operates on speaker/ headphone outputs and incoming source levels.
- +48V phantom power for the mic inputs.
 - Advanced echo cancellation & mic AGC to prevent feedback.



www.sonifex.co.uk









AVN-TB10AR 10 Button Advanced Rackmount Talkback Intercom



AVN-TB10AR

The AVN-TB10AR is the flagship of the AVN-TB range providing an advanced feature-set with unparalleled audio quality. A superb acoustic echo cancellation algorithm allows units to be placed next to each other with open mics and no feedback. Low latency, broadcast quality audio comes as standard, using RAVENNA AES67.

The AVN-TB10AR is a 10 button intercom meaning that 10 other 'stations' can be defined, one per button, for communication. Comms can be made as a Talk action, a Listen action, a Talk with Forced Listen action or a duplex Talk/Listen action to/from each station. Coloured LEDs in the buttons help to show which action is being used and there is also a Callback button for when you're unavailable to receive a call.

The stations can be from anywhere on the AoIP network and the use of Bonjour Device Discovery means that other stations can be found quickly and sometimes automatically. The talkback source can also be any stream on the network, using GPIO and VGPIO for call control, if required. Also, a new 4W Bridge Mode offers an alternative to normal intercom use, allowing audio equipment connected to local inputs and outputs to communicate with remote devices assigned to the channel buttons.

The Page button is used to speak to all stations (or a defined list of stations) and Group Talk functions can be enabled to page particular groups of stations.

Two monitor buttons allow for routing audio directly to the speaker e.g. to take an IFB feed or an off-air transmission signal. Signals can be ducked or mixed when a talkback input is received to the speakers or headphones.

Three user defined buttons can be programmed for different functions, such as for Group Talk.

The speaker mutes automatically when headphones are inserted and the volume level of headphones, speaker and incoming sources can all be controlled with one front panel rotary encoder volume control.

Advanced acoustic echo cancellation & built-in mic AGC (automatic gain control) ensure that there's no acoustic feedback between microphone and speaker.

Microphone mute (cough) and speaker mute buttons can be controlled remotely by GPI or Ember+.

Each unit has a built-in webserver which is where the majority of settings and configurations are made. The webserver is a responsive design meaning that it can be used with small screens on smartphones and tablets. Front panel LEDs show the AoIP network status, synchronisation status, whether AGC is being used and the status of the AC and DC power supplies.

AVN-TB10AR Features:

- 10 illuminated key-cap Talk buttons plus Listen & Page buttons.
- Mic & headset inputs, headphone & speaker outputs with volume control.
- Sources from AoIP, balanced, 2 x unbalanced or S/PDIF digital inputs.
- Destinations to AoIP or rear panel balanced & unbalanced outputs.
- Advanced echo cancellation & mic AGC to prevent acoustic feedback.
- Dual 1Gb lan ports & 1Gb SFP fibre port.
- 10 user assignable GPIO ports and relay output.
- Dual AC & DC power supply inputs with LED indication and GPO/VGPO notifications.
- Front panel display providing source & destination information.
- Ethernet webserver and front panel control & configuration.
- · Speaker & microphone mute buttons.






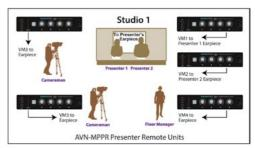
Presenter In-Ear Monitoring System Using AES67 AoIP

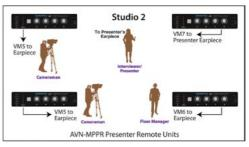
An 8 x 4 channel mix engine forms the central core of a powerful presenter in-ear monitoring system, allowing up to 32 Presenter Remote controllers to alter the mix output levels of 1 of 8 virtual mixers (VMs), each with 4 mono channels.

Technician Remote units can oversee all VMs, adjusting the level of the 4 mono inputs of each VM in case presenters are busy, or for total remote operation.

In-Ear Monitoring System Overview 1







AVN-MPPR 4 Channel Presenter In-Ear Monitoring Remote Controller, AES67



AVN-MPPR

The presenter remote controller provides the mixed audio to the presenter's earpiece via front panel 1/4" & 3.5mm headphone outputs, together with a rear panel XLR output.

The four rotary encoders control the 4 channels of a selected virtual mixer, and can switch between visual feedback for both mix level of the source and actual input level by pressing the encoder.

Up to 32 units can be connected to a mix engine. Multiple units can simultaneously control any of the 8 virtual mixers in the main mix engine with the VM number displayed on the front panel.

Audio is transported from the mix engine to the remote units using AES67 AoIP with a single PoE Neutrik ™ Ethercon network connection. A front panel button can be used to actuate one of the ten GPIO pins.

Units can be mounted on a standard microphone screw thread or under a desktop using optional accessories.







AVN-MPTR Technician Remote Controller

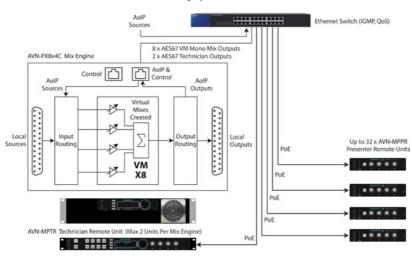


AVN-MPTR

- Allows selection of each of 8 x VMs and remote adjustment of mix output volumes.
- · 8 virtual mixer select buttons.

- 4 x rotary encoders showing input level metering and output volume control.
- · GPO enable and activation buttons.

In-Ear Monitoring System Overview 2



AVN-PX8X4C 8 x 4 Channel Mix Engine, 24 Inputs, 16 Outputs, AES67

The mix engine houses the hardware where the complex routing, mixing and DSP functions are performed. This resilient 2U rack has dual hot-swappable AC power supplies and both 1Gb Ethernet & SFP ports.

- 8 virtual mixers, each with 4 mono channel inputs to one mono output AES67 stream.
- Virtual mixers controlled by connected technician and presenter remote controls.



AVN-PX8X4C

- 24 analogue inputs and 16 analogue outputs on D-type connectors.
- 32 logical inputs & 10 logical outputs using AoIP.
- Sophisticated configuration via webserver.
- Dual hot-swappable AC power supplies.

Sonifex Ltd

61 Station Road, Irthlingborough, Northants, NN9 5QE, UK

T: +44 (0) 1933 650700 F: +44 (0) 1933 650726 E: sales@sonifex.co.uk

W: www.sonifex.co.uk

Sonifex Pty Ltd

12/6 Leighton Place Hornsby NSW 2077 AUSTRALIA

T: +61 2 9987 0499

F: +61 2 9476 4950

E: sales@sonifex.com.au

W: www.sonifex.com.au

